

Project Name	
Product Code	
SKU No	
/lemo	
Data	



### **PRODUCT D**ESCRIPTION

The Galene wall light is designed in a round or square shape with durable powder coat paint. It combines aluminum structure with a tempered glass diffuser radiating light upward and downward against the wall where installed.

# **F**EATURES

- Round and square shapes available •
- Direct and indirect light ٠
- 3000K, 4000K and 5000K selectable
- Wattage selectable •
- Wide voltage120-347V

### **E**LECTRICAL SYSTEM

- Input voltage: 120-347V
- 50/60Hz
- Power Factor: >0.9
- Working Temperature: -40-104°F • (-40-104°F)

# GALENE LED WALL LIGHT

Indirect and Direct Light



### PERFORMANCE

CRI

70

CCT

3000K, 4000K, 5000K

Dimming

Non dimming

**Projected Lifetime** 

#### L70 -100,000 Hours

Working Temperature

-40 - 104°F (-40 - 40°C)

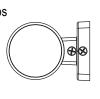
#### Certifications

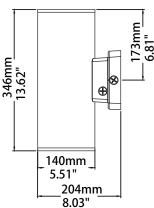
- cUL listed
- · Suitable for wet locations
- · RoHs compliant

### SPECIFICATION

#### **Round Shape**

Net Weight: 6.13lbs



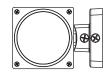


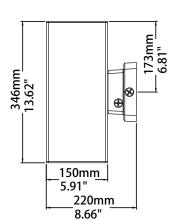
1135 Thomas Busch Highway, Pennsauken, NJ 08110 ©2019 ABOVE ALL Lighting, Inc. All rights reserved

866-222-8866 info@abovealllighting.com www.AboveAllLighting.com

### Square Shape

Net Weight: 7.1lbs







# Ordering Information

### Example: GID-RSP-SW8-60-BK

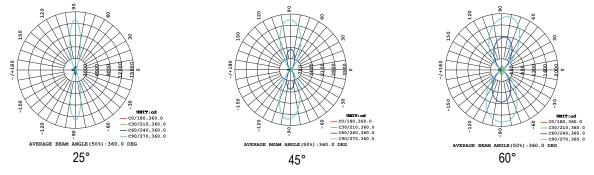
Model	- Shape	Watts	- CCT	Voltage	Control	- Beaming Angle	Finish
GID - Indirect and Direct	<ul> <li><b>R</b> - Round</li> <li><b>S</b> - Square</li> </ul>	<b>SP</b> - Selectable Power 20/40W <sup>1</sup>	- SW - Selectable White 3000K/4000K/5000K <sup>2</sup>	<b>8</b> -120-347V	<b>Blank</b> - None	<b>25</b> -25° <b>45</b> -45° <b>60</b> -60°	- <b>BK</b> - Black

Notice:

- 1. 40W is the default setting. If other wattage is needed , please contact Customer Service in advance to change the setting in factory or change the setting in the field.
- 2. 4000K is the default setting. If other CCT is needed, please contact Customer Service in advance to change the setting in factory or change the setting in the field.
- \* Minimum order required, please contact customer service for additional information.
- \* Standard Finish is Black. Additional charge will apply for custom finish.

### PHOTOMETRY

All published luminaire photo metric testing performed to IESNA LM-79-08 standards by a NVLAP certified laboratory.



# PERFORMANCE DATA

Lumen values are measured by third party certified laboratories performed in accordance with IESNA LM-79-08 as well as Lighting Facts listed.

Watts	Tested Watts	Lumen Output	AC Input 120V	ССТ	Beam Angle	CRI	LPW
20	20	2500	0.17A	4000K	45°	70	130
40	37	4800	0.33A	4000K	45°	70	130

\* 0.92 multiplier is for 3000K and 5000K.

### Warranty

Five year limited warranty.

### Note: Specifications subject to change without notice.

1135 Thomas Busch Highway, Pennsauken, NJ 08110 ©2019 ABOVE ALL Lighting, Inc. All rights reserved

866-222-8866 info@abovealllighting.com www.AboveAllLighting.com