

Project Name	
Product Code	
SKU No	
/lemo	
Data	



### **INTEGRATE T-GRID LINEAR LIGHT**



### PRODUCT DESCRIPTION

The integrated T-grid Linear Light features detachable LED module with triple-sided unique optic design, allowing direct and indirect lighting with its 120 degree beam angle. Choose Flat, Interlude or Slot track mounting system in either 15/16" or 9/16" connectivity for easy, creative, ceiling installations. Seamless, continuous run lengths, in linear or 90° connectivity allow for flexible lighting patterns and unlimited ceiling lighting customization.

ELECTRICAL SYSTEM

Input Voltage: 120-277V, 50/60Hz

Power Factor: > 0.9 at full load

Operating temperature range: -4-104°F(-20-40°C)

Total Harmonic Distortion: < 20% at full load

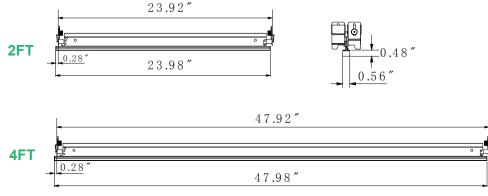
### FEATURES

- Mounting brackets and led module are detachable
- Triple-side unique optic design
- Various standard 15/16<sup>"</sup> or 9/16<sup>"</sup> ceiling mount compatible
- · Seamless continuous runs
- Flexible lighting patterns achievable
- RJ45 terminals for easy driver connection

## **S**PECIFICATION

RJ45 cord length for 2ft T-grid linear light: 6ft RJ45 cord length for 4ft T-grid linear light: 8ft

### 9/16" FLAT



1135 Thomas Busch Highway, Pennsauken, NJ 08110 ©2019 ABOVE ALL Lighting, Inc. All rights reserved 866-222-8866 info@abovealllighting.com www.AboveAllLighting.com

### PERFORMANCE

CRI 80

ССТ

3000K、3500K、4000K

**Projected Lifetime** 

L70 - 100,000 Hours

Dimming

0-10V dimming

Working Temperature

-4-104°F (-20-40°C)

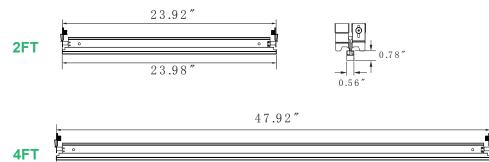
#### Certifications

- cULus conforms to UL Std. 1598Cert. to CSA Std. C22.2 No.250.0
- Suitable for dry locations
- RoHS compliant



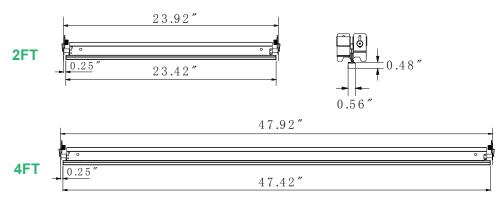
Project Name	
Product Code	
SKU No	
1emo	
Data	

#### 9/16" SLOT

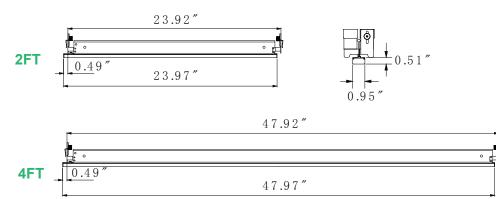




### 9/16" INTERLUDE

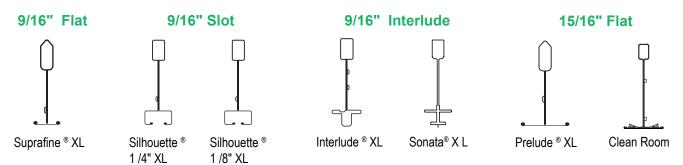


### 15/16" FLAT





# DROP CEILING COMPATIBILITY



Note: Suprafine<sup>®</sup>, Silhouette<sup>®</sup>, Interlude<sup>®</sup>, Sonata<sup>®</sup>, Prelude<sup>®</sup>, are trademarks of Armstrong World Industries (AWI) company.

### Ordering Information

xample: ITL12D351-9F	4. CCT		
	🗌 30 - 3000К 🔲 40 - 4000К		
	□ 35 - 3500K □ 50 - 5000K		
1 2 3 4 5 6	5. Voltage		
1. Series	<ul> <li>1 - 120-277V*</li> <li>* The led driver needs to be bought separately. Please check the following accessory table for details. Three lights can be Parallelly Connected per Driver.</li> </ul>		
✓ ITL			
2. Size			
□ 06 - 2FT □ 12 - 4FT			
3. Dimming	6. Ceiling Grid Type		
✓ D- 0-10V (12%-100%)	9F - 9/16" Flat 9I - 9/16" Interlude		
	□ 9S - 9/16" Slot □ 15F - 15/16" Flat		

Accessories (ordered separately and field installed)



#### ITL06-D-30W

120-277V Driver Kits for 2ft 10W Integrate T-grid Linear (Parallelly connected 3 pieces fixtures per driver)

#### ITL12-D-60W

120-277V Driver Kits for 4ft 20W Integrate T-grid Linear (Parallelly connected 3 pieces fixtures per driver)

RJ45 extension cord, 12ft

. . . . . . . . . . . . . . .

866-222-8866 info@abovealllighting.com www.AboveAllLighting.com



### PERFORMANCE DATA

Lumen values are measured by third party certified laboratories performed in accordance with IESNA LM-79-08 as well as Lighting Facts listed.

T-grid Ceiling	9/16" Flat	9/16" Interlude	9/16" Slot	15/16" Flat
Lengths	2FT/4FT	2FT/4FT	2FT/4FT	2FT/4FT
Wattage	10W/20W	10W/20W	10W/20W	10W/20W
ССТ	3500K	3500K	3500K	3500K
Voltage	120-277V (Ext.Driver)	120-277V (Ext.Driver)	120-277V (Ext.Driver)	120-277V (Ext.Driver)
Efficacy	115lm/w	115lm/w	115lm/w	130lm/w
Lumen Output	1150lm @ 2FT 2300lm @ 4FT	1150lm @ 2FT 2300lm @ 4FT	1150lm @ 2FT 2300lm @ 4FT	1300lm @ 2FT 2600lm @ 4FT
Custom Pattern	YES	NO	YES	YES
Emergency Option	YES	YES	YES	YES
Plenum Rated Cable Option	YES	YES	YES	YES



For 9-16FT Flat



For 9-16FT Interlude



For 9-16FT Slot

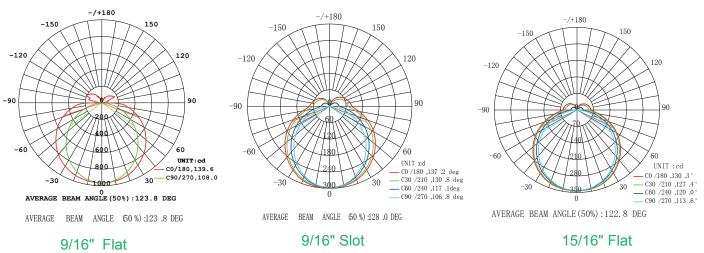


866-222-8866 info@abovealllighting.com www.AboveAllLighting.com



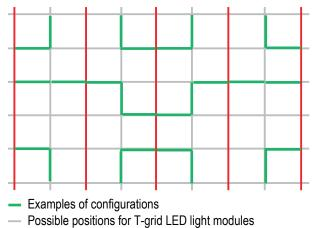
### PHOTOMETRY

All published luminaire photo metric testing performed to IESNA LM-79-08 standards by a NVLAP certified laboratory. IESNA LM-79-08 specifies the entire luminaire as the source resulting in a fixture efficiency of 100%. Result may vary per actual order.

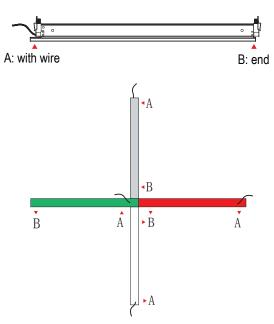


# CUSTOM PATTERN

The T-grid between the main runners can be replaced by our Integrated T-grid Linear Lights in many partterns.



- One-piece main runner cannot be replaced



Remark: Only one A-end with wire in joint

Ref#: 20230913

1135 Thomas Busch Highway, Pennsauken, NJ 08110 ©2019 ABOVE ALL Lighting, Inc. All rights reserved

Specifications subject to change without notice.

Warranty

Note:

Five year limited warranty.

866-222-8866 info@abovealllighting.com www.AboveAllLighting.com