

Project Name	
Product Code	
SKU No	
Memo	
Data	





ELECTRICAL SYSTEM

Power Factor: > 0.9 at full load

Class 2 driver

Θ

4.7"

(118)

Input Voltage: 120-277V, 120-347V 50/60Hz

Minimum Ambient -20°C, Maximum Ambient is 40°C

VISION LED STRIP LIGHT

Wide size ideal to replace the two-lamp fluorescent strip

End-side Cable Installed



PRODUCT DESCRIPTION

Above All Lighting's Vision LED strip light has a sleek design with a diffuser lens. Optical accessories include EBU and motion sensor. It can be used in stairwells, warehouses, offices, garages, shop displays, and other commercial applications

EATURE

- 8% up-light and no glare
- Quick and Easy to wire and install
- Seamless connection
- Built-in sensor
- EBU backup available
- Ceiling & wall surface mounted, suspension mounted

SPECIFICATION

2FT

Net. Weight: 4.5 lbs



Net. Weight: 5.9 lbs




4FT

Net. Weight: 7.5 lbs



8FT

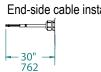
Net. Weight:13.5 lbs







Option



Total Harmonic Distortion: < 20% at full load

End-side cable installed

PERFORMANCE CRI

80

CCT

3000K, 3500K, 4000K, 5000K

Dimming

0-10V Dimming Standard

Projected Lifetime

L70 - 156,000 Hours

Working Temperature

-4-104°F (-20-40°C)

* Maximum temperture is 95°F (35°C) for 4ft, 90W

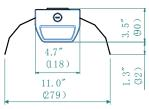
Certifications

- cETLus conforms to UL Std. 1598 Cert. to CSA Std. C22.2 No.250.0
- Suitable for damp locations .
- **DLC Premium¹** .
- **RoHs** compliant •

Notes:

1. DLC premium is for 4ft 30W and 45W with frosted lens.

With Two Reflectors





Ordering Information

Example: STR12D30LED408F

Strip Fixture	Dimension	Dimmable	Watts	LED	ССТ	Voltage	Series	Controls
STR	06 - 2FT	D - 0-10V	20 - 20 Watts	LED	30 - 3000K	8 - 120-347V	F -Frosted lens ³	Blank - None
09 - 3FT ⁴		Dimmable			35 - 3500K		C -Clear Lens ³	MSW-Microwave
	26	26 - 30 Watts	_	40 - 4000K			Dimming sensor ¹	
								EBU - Emergency Battery Back-up ²
12 - 4FT 24 - 8FT	12 - 4FT		20 - 20 Watts	_				
			30 - 30 Watts					
			45 - 45 Watts					
			60 - 60 Watts⁵					
		90 - 90 Watts⁵						
	24 - 8FT		60 - 60 Watts	-				
			85 - 80 Watts					

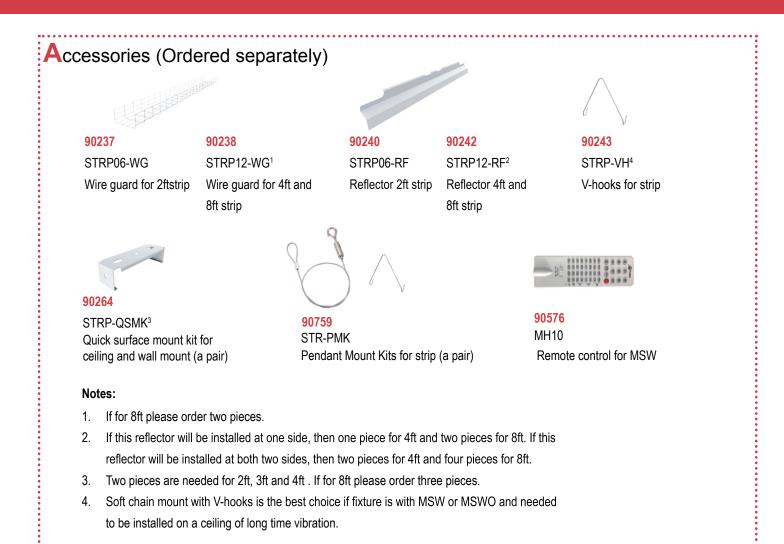
Option

2ESCI

2ft End-side Cable Installed, white, no plug Note: Standard product does not include the end-side cable. If need end-side cable installed please ask Customer Service.

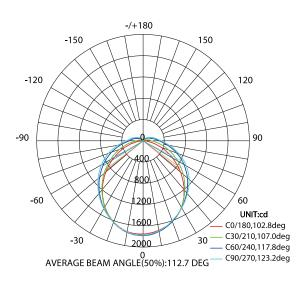
- 1. Microwave dimming sensor for mounting height 20ft (6m) max. Dimming default setting is Bi-Level dim, 50% on vacancy and 100% on Occupancy. Daylight sensor default setting is disabled. Orther settings such as ON/OFF function can be set by the remote controller. Please consult with customer service for details.
- Emergency battery back-up is not available for 60W, 80W and 90W. It is for ambient temperatures of 32°F-95°F(0 °C-35°C). The emergency test button is pre- installed on the fixture. The standard emergency test button is plastic. Metal emergency test button is optional. The EBU is Title 20 compliant. Emergency battery backup is available in 8W with 1360Im and works for a minimum of ninety (90) minutes.
- 3. Frosted lens is standard. Please contact Customer Service for the lead time of clear lens.
- 4. 3ft is without DLC. Please contact Customer Service for lead time of 3ft vision strip.
- 5. 4ft @ 60W and 90W are not available for Emergency Battery Back-up.
- * Surface mount is standard. If quick surface mount or V-hook mount is needed, please order the mounting brackets separately . Please check the accessory table for details.
- * MSW can read vibration as movement and trigger the sensor despite no physical movement in the sensor field. As such, MSW should not be installed in rooms that experience significant levels of vibration
- * Standard Finish is White. Custom colors might be available for an additional fee. Please check with Customer Service for more information.





PHOTOMETRY

All published luminaire photometric testing performed to IESNA LM-79-08 standards by a NVLAP certified laboratory.



866-222-8866 info@abovealllighting.com www.AboveAllLighting.com



PERFORMANCE DATA LUMEN OUTPUT

Lumen values are estimated with LED data sheet.

Frosted Lens

Watts	Lumen Output	Measured Watts	Size	CRI	AC Input 120V	CCT	LPW
20	3000	20	2FT	80	0.18A	5000K	150
30	4500	30	3FT	80	0.24A	5000k	150
20	3000	20	4FT	80	0.18A	5000K	150
30	4500	30	4FT	80	0.28A	5000K	150
45	6900	46	4FT	80	0.41A	5000K	150
60	9000	60	4FT	80	0.50A	5000K	150
90	14000	92	4FT	80	0.77A	5000K	152
60	9000	60	8FT	80	0.50A	5000K	150
85	11600	80	8FT	80	0.67A	5000K	145

Lumen Ambient Temperature (LAT) Multipliers

Use these factors to determine relative lumen output for average ambient temperature from -4-104 $^\circ F$ (-20-40 $^\circ C)$

An	nbient	
Celsius	Fahrenheit	Multiplier
0	32	1.06
10	50	1.03
20	68	1.01
25	77	1.00
30	86	0.99
40	104	0.97

Projected LED Lumen Maintenance

L


Data references the extrapolated performance projections for the LED strip in a $77^{\circ}F$ ambient, (tested per IESNA LM-80-08 and projected per IESNA TM-21-11).

Operating Hours	10,000	19,000	38,000	156,000
Lumen Maintenance Factor	0.98(L98)	0.96(L96)	0.92(L92)	0.70(L70)

Clear Lens

Watts	Lumen Output	Measured Watts	Size	CRI	AC Input 120V	ССТ	LPW
20	3160	20	2FT	80	0.18A	5000K	158
30	4740	30	3FT	80	0.24A	5000K	158
20	3160	20	4FT	80	0.18A	5000K	158
30	4740	30	4FT	80	0.28A	5000K	158
45	7268	46	4FT	80	0.41A	5000K	158
60	9480	60	4FT	80	0.50A	5000K	158
90	14500	92	4FT	80	0.77A	5000K	158
60	9480	60	8FT	80	0.50A	5000K	158
85	12240	80	8FT	80	0.67A	5000K	153







• Built-in sensor



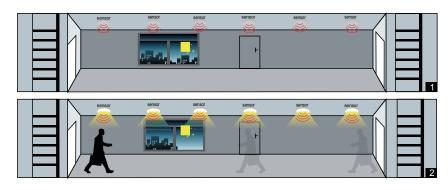
• **Easy to wire** end and back side wire entries available, meet different junction box locations.

MICROWAVE DIMMING SENSOR

DIMMING FUNCTION

3-step dimming function

The sensor is an innovative motion sensor, switch on the light on detection of movement, and switch off after a hold time when there is no motion detected.



1135 Thomas Busch Highway, Pennsauken, NJ 08110 ©2019 ABOVE ALL Lighting, Inc. All rights reserved 866-222-8866 info@abovealllighting.com www.AboveAllLighting.com • **EBU** backup available

The standard emergency test button is plastic. Metal emergency test button is optional

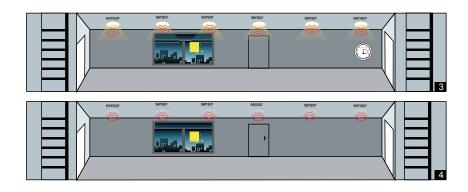


• **Easy to install** quick ceiling & wall surface mount and V-hook mount optional, no need to open the housing.

1. No motion detected, all lamps switch off.

2. Any movement is detected from any direction, all lampssynchronously switch on.





3. No motion is detected in detection area, all lamps synchronously dim to a low light level after hold time.

4. After stand-by period, the lamps switch off if no movement is detected in the detection zone.

MICROWAVE DIMMING SENSOR SETTING

Sensor data can be precisely set for each specific application by a remote controller which need to be bought separately.

Detection area

Detection area can be reduced by selecting the combination on the remote controller to fit precisely each application. Optional Setting: 100%/75%/50%/25%

Default Setting: 100%

Hold time Refers to the time period the lamp remains at 100% illumination after no motion detected. Optional Setting: 5S/30S/1min/3min/5min/10min/20min/30min

Default Setting: 20min

Stand-by period Refers to the time period the lamp remains at a low light level before it completely switches off in the long absence of people. When set to " + ∞ "mode, the low light is maintained until motion is detected. Optional Setting: 0S/10S/1min/3min/5min/10min/30min/+ ∞

Default Setting: +∞

Notes: If just need ON/OFF function, please set the stand-by period in "0S" mode by the remote controller.

Daylight sensor

The sensor can be set to only allow the lamp to illuminate below a defined ambient brightness threshold. When set to Disable mode, the daylight sensor will switch on the lamp when motion is detected regardless of ambient light level. 50lux, 30lux: twilight operation, 10lux, 5lux: darkness operation only. Note that daylight sensor is active only when lamp totally switches off.

Optional Setting: 5lux/15lux/30lux/50lux/100lux/150lux/Disable

Default Setting: Disable

Stand-by dimming level The low light level you would like to have after the hold time in the long absence of people. Optional Setting: 10%/20%/30%/50%

Default Setting: 50%

Warranty

Five year limited warranty. Full warranty terms located at www.abovealllighting.com/warrantystatements

Please refers to the instruction manual for motion sensor default setting.